


Kalstein A different accompaniment, at your service

LABORATORY LINES BIOLOGICAL MICROSCOPE





All rights reserved ® KALSTEIN France S. A. S., 2 Rue Jean Lantier • 75001 Paris • +33 1 78 95 87 89 / +33 6 80 76 07 10 • https://kalstein.eu KALSTEIN FRANCE, S. A. S





OUR SERVICES

Benefits and Support

In Kalstein France, we take care of the full satisfaction of our customers, that is why we provide value-added services of the highest level based on our experience.



Online Inductions and Trainings

In any part of the world, receive your induction or training from our specialized team of engineers



Quick Response

Our work team is always available to response all your consults or questions, in order to support you in any situation.





#Letsgivemore 🤎

e ad

Thanks to your purchase, a donation will be made to a non-profit foundation that fights against breast cancer and helps most vulnerable communities.



Technical Support

Enjoy of personalized advice for the correct preventive and corrective maintenance of your equipment, thanks to Kalstein's manuals and articles, special catalogues and video tutorials.





Delivery Logistics

We take care of all the necessary logistics for the dispatch of your goods, whether is by sea, land or.air.



Kalstein Worldwide

With more than 25 years growing with our customers, Kalstein's multiformat and modern content, is now present in more than 10 countries and increasing.



Inverted Biological Microscope

Model YR0245





Features:

The optical microscope or organic microscope is an instrument equipped with a lens and an eyepiece to enhance the image of an object to perceive details. This is the perfect tool for your infinitely small conquest. The laboratory microscope is used for routine use. It enables the infinitely small to be visualized with great precision and impeccable image quality. Therefore, our selection highlights efficient, ergonomic and robust microscopes, essential features for high-quality observation.

- ✓ Excellent optical function with infinitive optical system.
- ✓ Innovative stand structure, sharp image display, convenient operation and special design for viewing incubating cell tissue.





#Letsgivemore 💗

Thanks to your purchase, a donation will be made to a non-profit foundation that fights against breast cancer and helps most vulnerable communities.



All rights reserved ® KALSTEIN France S. A. S. 2 Rue Jean Lantier • 75001 Paris • +33 1 78 95 87 89 /+33 6 80 76 07 10 • https://kalstein.eu

KALSTEIN FRANCE, S. A. S



Inverted Biological Microscope

Model YR0245



Technical specifications Model YR0245		
Optical System	Infinite Optical System	
Viewing Head	Seidentopf Binocular Viewing Head, Inclined at 45°, 360° Rotatable, Interpupillary 48-75mm	
Eyepiece	Wide Field Eyepiece WF10X/20, Eyepiece Tube Diameter 30mm	
Objective	LWD Infinite Plan Achromatic Objective 4X/0.10 WD=22	
	LWD Infinite Plan Achromatic Phase Objective	10X/0.25 WD=6
		20X/0.4 WD=3.1
		40X/0.55 WD=2.2
Nosepiece	Backward Quintuple Nosepiece	
Condenser	ELWD Condenser NA0.3,LWD72mm(without Condenser 150mm)	
Centering Telescope	Centering Telescope(Φ30mm)	
Phase Annulus	10X、20X、40X Phase Annulus Plate(Adjustable)	
Stage	Plain Stage 230X170mm	
	Glasse Insert	
	Attachable Mechanical Stage,X、Y Coaxial Control,Moving Rang 80X120mm	
	Auxiliary Stage	
	Terasaki Holder Petri Dish HolderΦ38	
	Petri Dish HolderΦ54	
Focusing System	Coaxial Coarse and Fine Adjustment, Fine Division 0.002mm, Moving Range up 4.5mm down 4.5mm	
Illumination	6V30W Halogen Lamp, Brightness Adjustable	
Filter	Blue, Green and Ground Glass, Diameter 45mm	
Optional Accessories	Photo Attachment	
	C Mount 0.4X	
	Epi-Fluorescent Attachment Modulation Contrast	
	Modulation Contract	



#Letsgivemore 💗

Thanks to your purchase, a donation will be made to a non-profit foundation that fights against breast cancer and helps most vulnerable communities.



All rights reserved ® KALSTEIN France S. A. S., 2 Rue Jean Lantier • 75001 Paris • +33 1 78 95 87 89 /+33 6 80 76 07 10 • https://kalstein.eu KALSTEIN FRANCE, S. A. S







#LETSGIVEMORE >

WITH THE ADCQUISITION OF A KALSTEIN EQUIPMENT

YOU MAKE A CONTRIBUTION TO:





https://onetreeplanted.org



Solidarité et coopération biomédicale

https://www.humatem.org/



https://www.maniapurefoundation.org/

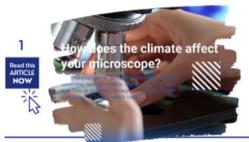


ANY DOUBT? Contact us!

Articles Kalstein

(Social Networks and Official Websites)







Article of the week: How does the climate affect your microscope?

Read more on Kalstein's social medias or official websites





Article of the week: What is the importance of the laboratory refrigerator?

Read more on Kalstein's social medias or official websites https://kalstein.eu/articles



PARIS - FRANCE HEADQUARTER

2 Rue Jean Lantier 75001 Paris - France

Tlf: +33 (0) 01 78 95 87 89 **Cel:** +33 (0) 6 80 76 07 10 sales@kalstein.eu

https://kalstein.eu/ https://www.kalstein.fr/


Kalstein Training Videos

(Youtube Channel and Official Websites)



Kalstein France - Jacinto Convit Foundation / Allianc...

23 views • 3 years ago



Kalstein's Microscopes

445 views • 1 week ago

